UNIVERSITY LIBRARIES

Demography

The Data Hub at Brookings Mountain West & The Lincy Institute

10-9-2024

State-to-State Migration in Nevada, 2017-2022

Ayda Atici University of Nevada, Las Vegas

Reese Howard Brookings Mountain West & The Lincy Institute

Caitlin J. Saladino Brookings Mountain West & The Lincy Institute

William E. Brown Jr. Brookings Mountain West

Follow this and additional works at: https://digitalscholarship.unlv.edu/bmw_lincy_demography

Part of the Growth and Development Commons, Human Geography Commons, Public Policy Commons, and the Urban Studies Commons

Repository Citation

Atici, A., Howard, R., Saladino, C. J., Brown, W. E. (2024). State-to-State Migration in Nevada, 2017-2022. *Demography Fact Sheet No. 35* 1-4. Available at: https://digitalscholarship.unlv.edu/bmw_lincy_demography/35

This Report is protected by copyright and/or related rights. It has been brought to you by Digital Scholarship@UNLV with permission from the rights-holder(s). You are free to use this Report in any way that is permitted by the copyright and related rights legislation that applies to your use. For other uses you need to obtain permission from the rights-holder(s) directly, unless additional rights are indicated by a Creative Commons license in the record and/ or on the work itself.

This Report has been accepted for inclusion in Demography by an authorized administrator of Digital Scholarship@UNLV. For more information, please contact digitalscholarship@unlv.edu.

UNIV | THE LINCY INSTITUTE & BROOKINGS MOUNTAIN WEST

STATE-TO-STATE MIGRATION IN NEVADA, 2017-2022

Demography Fact Sheet No. 35 | October 2024

Prepared by: Ayda Atici, Reese Howard, Caitlin J. Saladino, and William E. Brown, Jr.

PURPOSE:

This fact sheet examines data on state-to-state migration patterns of people moving from other states to Nevada, as well as individuals leaving Nevada and moving to other states between 2017 and 2022. Data for all 50 states are found in the United States Census Bureau's report, "State-to-State Migration Flows."¹

ABOUT THE DATA:

The Census Bureau report includes data on migration patterns to and from all 50 states, including migration flows from abroad to each state from 2004 to 2022. The Census Bureau notes how many residents of a given state live in the same house that they lived in one year ago, those people who lived in the same state one year ago, and individuals who lived in a different state one year ago, along with which state they resided in before moving.²

This fact sheet focuses on the number of migrants to and from Nevada in 2022, while also comparing Nevada's number of migrants in 2022 to the previous five years. Data from 2020 are not available from the original data source and are therefore not included in this fact sheet.

KEY FINDINGS:

- 1. In 2022, California reported the highest number of residents relocating to Nevada, with 48,836 estimated migrants to Nevada living in California one year prior.
- 2. An estimated 22,183 individuals migrated from Nevada to California in 2022.
- 3. Nearly double the number of individuals migrated from Nevada to Texas (12,645), than individuals that migrated from Texas to Nevada (6,946) in 2022.
- 4. California, Texas, and Arizona consistently reported the highest flow of migrants in and out of Nevada each year from 2017 to 2022. Florida (9,332) did, however, report more migrants from Nevada than Texas (7,896) and Arizona (5,437) in 2021.
- 5. California recorded the highest number of migrants moving to Nevada each year from 2017 to 2022, with 62,437 people moving to Nevada from California in 2021.

¹ "State-to-State Migration Flows," *United States Census Bureau.* www.census.gov/data/tables/time-series/demo/geographic-mobility/state-to-state-migration.html ² Ibid.

THE LINCY INSTITUTE & **BROOKINGS MOUNTAIN WEST**

4,196

3,549

3,357

3,291

2.291

Table 1 ranks and provides data for the number of estimated migrants for each of the top 10 states with the highest number of migrants moving to Nevada in 2022. California reported the highest number of residents relocating to Nevada in 2022, with 48,836 estimated migrants to Nevada living in California one year prior.

Ranking	Former State of Residence	Estimated Migrants
1^{st}	California	48,836
2^{nd}	Texas	6,946
$3^{ m rd}$	Arizona	6,888
4^{th}	Washington	6,212
$5^{ ext{th}}$	Colorado	4,522
6 th	Utah	4,113
7 th	Illinois	3,845
8 th	New York	3,795
9 th	Hawaii	3,380
10 th	Oregon	2,942

Table 1: Top 10 States with Highest Estimated Number of Migrants to Nevada, 2022

Adapted from "State-to-State Migration Flows". United States Census Bureau. www.census.gov/data/tables/time-series/demo/geographic-mobility/state-to-statemigration.html

Table 2 ranks and provides data for the number of estimated migrants for each of the top 10 states with the highest number of migrants from Nevada in 2022. California reported the highest number of estimated migrants from Nevada, with 22,183 individuals living in Nevada one year prior. Among the top 10 states with the highest number of migrants from Nevada in 2022, Missouri reported the lowest number of estimated migrants, with 2,291 of the state's residents living in Nevada one year prior.

	-	-
Ranking	Current State of Residence	Estimated Migrants
1^{st}	California	22,183
$2^{ m nd}$	Texas	12,645
$3^{ m rd}$	Arizona	8,890
$4^{ ext{th}}$	Florida	7,516
$5^{ ext{th}}$	Washington	5,524

 6^{th}

 7^{th}

 8^{th}

 9^{th}

10th

North Carolina

Utah

Georgia

Michigan

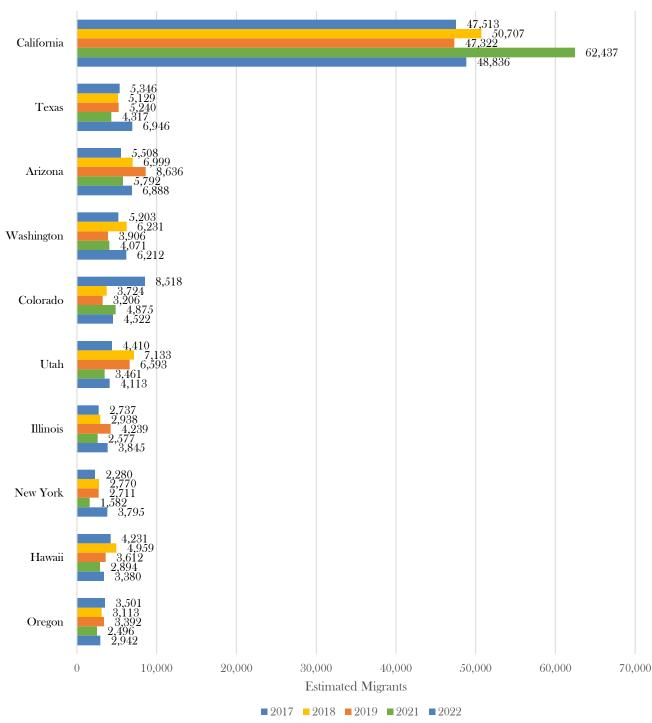
Missouri

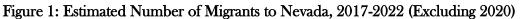
Table 2: Top 10 States with Highest Estimated Number of Migrants from Nevada, 2022

Adapted from "State-to-State Migration Flows". United States Census Bureau. www.census.gov/data/tables/time-series/demo/geographic-mobility/state-to-statemigration.html

UNIV | THE LINCY INSTITUTE & BROOKINGS MOUNTAIN WEST

Figure 1 illustrates the number of migrants moving to Nevada between 2017 and 2022 (excluding 2020) for each of the top 10 states with the highest number of migrants to Nevada in 2022. California recorded the highest number of migrants moving to Nevada each year from 2017 to 2022, with 62,437 people moving to Nevada from California in 2021.

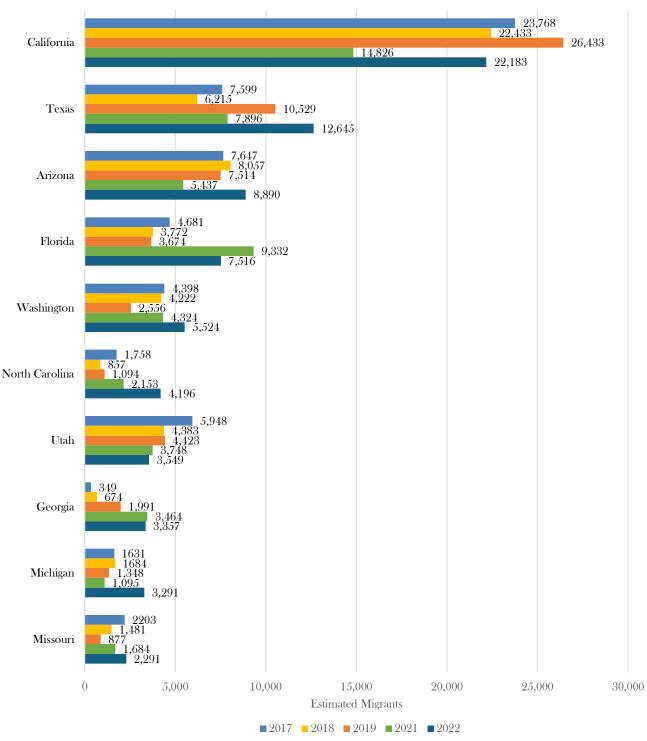


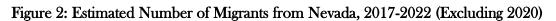


* Adapted from "State-to-State Migration Flows". United States Census Bureau. www.census.gov/data/tables/time-series/demo/geographic-mobility/state-to-statemigration.html

UNIV THE LINCY INSTITUTE & BROOKINGS MOUNTAIN WEST

Figure 2 provides the number of migrants moving from Nevada from 2017 to 2022 (excluding 2020) for each of the top 10 states with the highest number of migrants from Nevada in 2022. California recorded the highest number of migrants moving from Nevada from 2017 to 2022, with 26,433 people moving from Nevada to California in 2019.





* Adapted from "State-to-State Migration Flows". United States Census Bureau. www.census.gov/data/tables/time-series/demo/geographic-mobility/state-to-statemigration.html